FLOOD PHOTOMETRIC REPORT

CATALOG: I1341

AcuityBrands. MANUFACTURER: **PRO-LIGHT**

TEST DATE: 2012-06-21 No **DESCRIPTION:** I1341 Photo I1341-9W-3000K-38 LAMP:

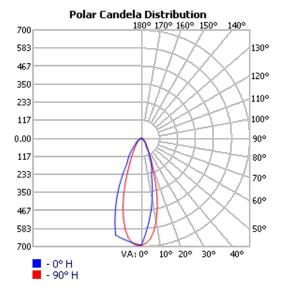
1 LAMP, RATED LUMENS/LAMP: 1066.9 LAMP OUTPUT: Available

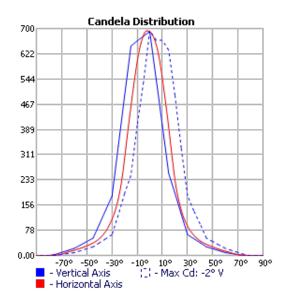
INPUT WATTAGE: 8.1 **LUMINOUS OPENING: POINT NEMA TYPE:** 4 X 5

693.4 AT HORIZONTAL: -2°, VERTICAL: 0° MAX CD:

EFFICIENCY: 35.1%

SEE REPORT NOTES **





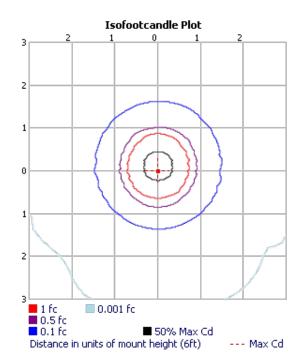
VISUAL PHOTOMETRIC TOOL 1.2.46 COPYRIGHT 2017, ACUITY BRANDS LIGHTING. THIS PHOTOMETRIC REPORT HAS BEEN GENERATED USING METHODS RECOMMENDED BY THE IESNA. CALCULATIONS ARE BASED ON PHOTOMETRIC DATA PROVIDED BY THE MANUFACTURER, AND THE ACCURACY OF THIS PHOTOMETRIC REPORT IS DEPENDENT ON THE ACCURACY OF THE DATA PROVIDED. END-USER ENVIRONMENT AND APPLICATION (INCLUDING, BUT NOT LIMITED TO, VOLTAGE VARIATION AND DIRT ACCUMULATION) CAN CAUSE ACTUAL PHOTOMETRIC PERFORMANCE TO DIFFER FROM THE PERFORMANCE CALCULATED USING THE DATA PROVIDED BY THE MANUFACTURER. THIS REPORT IS PROVIDED WITHOUT WARRANTY AS TO ACCURACY, COMPLETENESS RELIABILITY OR OTHERWISE. IN NO EVENT WILL ACUITY BRANDS LIGHTING BE RESPONSIBLE FOR ANY LOSS RESULTING FROM ANY USE OF THIS REPORT.

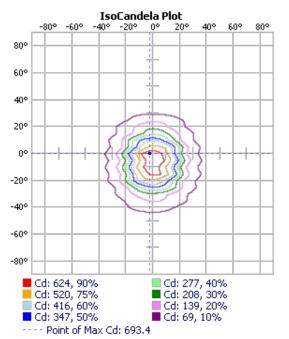


^{**}FILE DOES NOT INCLUDE SUFFICIENT VERTICAL DATA TO PROPERLY CALCULATE BUG AND LCS UPLIGHT.

^{**}FILE DOES NOT INCLUDE UPPER HEMISPHERE DATA(90-180) AND HAS CD > 0 AT 90° VERTICAL.







ZONAL LUMEN SUMMARY

| ZONE | LUMENS | % LAMP | % LUMINAIRE |
|-------|--------|--------|-------------|
| 0-30 | 260.3 | 24.4% | 69.5% |
| 0-40 | 310.7 | 29.1% | 82.9% |
| 0-60 | 362.1 | 33.9% | 96.7% |
| 60-90 | 12.4 | 1.2% | 3.3% |
| 0-90 | 374.6 | 35.1% | 100% |

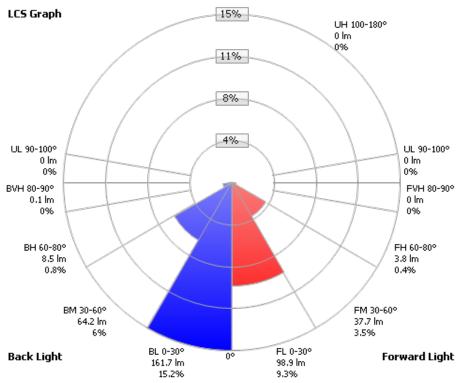
| LUMEN | ZONE LUMENS % TOTAL | | | | | | | | | | |
|--------|---------------------|---------|--|--|--|--|--|--|--|--|--|
| ZONE L | UMENS | % TOTAL | | | | | | | | | |
| 0-10 | 56.7 | 15.1% | | | | | | | | | |
| 10-20 | 114.5 | 30.6% | | | | | | | | | |
| 20-30 | 89.0 | 23.8% | | | | | | | | | |
| 30-40 | 50.4 | 13.5% | | | | | | | | | |
| 40-50 | 31.5 | 8.4% | | | | | | | | | |
| 50-60 | 20.0 | 5.3% | | | | | | | | | |
| 60-70 | 9.9 | 2.6% | | | | | | | | | |
| 70-80 | 2.4 | 0.6% | | | | | | | | | |
| 80-90 | 0.1 | 0.0% | | | | | | | | | |



FLOOD SUMMARY

EFFICIENCY LUMENS HORIZONTAL SPREAD VERTICAL SPREAD

| FIELD (10%): | 27.9% | 297.4 | 69.7 | 72.8 |
|--------------|-------|-------|------|------|
| BEAM (50%): | 15% | 160.0 | 35 | 36.3 |
| TOTAL: | 35.1% | 374.2 | | |



Scale = Max LCS %

Trapped Light: 692lm, 64.9%

FLOOD PHOTOMETRIC REPORT CATALOG: I1341



CANDELA TABLE - TYPE B

| | -90 | -80 | -70 | -60 | -50 | -40 | -30 | -20 | -10 | 0 | 10 | 20 | 30 | 40 | 50 | 60 | 70 | 80 | 90 |
|-----|-----|-----|-----|-----|-----|-----|-----|-----|-----|-----|-----|-----|----|----|----|----|----|----|----|
| 90 | 0 | 0 | 0 | 0 | 0 | 0 | 0 | 0 | 0 | 0 | 0 | 0 | 0 | 0 | 0 | 0 | 0 | 0 | 0 |
| 80 | 0 | 0 | 0 | 0 | 0 | 0 | 0 | 0 | 0 | 0 | 0 | 0 | 0 | 0 | 0 | 0 | 0 | 0 | 0 |
| 70 | 0 | 0 | 0 | 0 | 1 | 1 | 2 | 3 | 3 | 3 | 3 | 3 | 2 | 1 | 1 | 0 | 0 | 0 | 0 |
| 60 | 0 | 0 | 0 | 1 | 1 | 2 | 4 | 7 | 8 | 9 | 9 | 7 | 5 | 2 | 1 | 1 | 0 | 0 | 0 |
| 50 | 0 | 0 | 1 | 2 | 7 | 11 | 15 | 18 | 21 | 21 | 20 | 18 | 14 | 10 | 6 | 2 | 1 | 0 | 0 |
| 40 | 0 | 0 | 1 | 5 | 12 | 19 | 26 | 33 | 38 | 40 | 37 | 31 | 24 | 18 | 11 | 4 | 1 | 0 | 0 |
| 30 | 0 | 0 | 2 | 9 | 18 | 28 | 38 | 50 | 61 | 65 | 58 | 46 | 35 | 25 | 17 | 8 | 1 | 0 | 0 |
| 20 | 0 | 1 | 3 | 13 | 23 | 37 | 60 | 101 | 162 | 192 | 146 | 87 | 51 | 33 | 21 | 10 | 2 | 0 | 0 |
| 10 | 0 | 1 | 4 | 15 | 27 | 45 | 85 | 184 | 341 | 401 | 309 | 150 | 70 | 39 | 24 | 13 | 2 | 0 | 0 |
| 0 | 0 | 1 | 4 | 16 | 30 | 52 | 112 | 300 | 598 | 691 | 547 | 234 | 91 | 45 | 27 | 14 | 2 | 0 | 0 |
| -10 | 0 | 1 | 4 | 16 | 30 | 51 | 109 | 286 | 571 | 662 | 505 | 212 | 87 | 44 | 26 | 13 | 2 | 0 | 0 |
| -20 | 0 | 1 | 4 | 15 | 28 | 47 | 92 | 221 | 426 | 493 | 371 | 165 | 76 | 41 | 24 | 12 | 2 | 0 | 0 |
| -30 | 0 | 1 | 3 | 13 | 24 | 38 | 60 | 105 | 162 | 184 | 145 | 93 | 56 | 35 | 21 | 11 | 2 | 0 | 0 |
| -40 | 0 | 0 | 2 | 10 | 19 | 29 | 42 | 63 | 88 | 97 | 82 | 59 | 40 | 26 | 16 | 7 | 1 | 0 | 0 |
| -50 | 0 | 0 | 1 | 6 | 13 | 21 | 27 | 35 | 41 | 43 | 40 | 34 | 26 | 18 | 11 | 4 | 1 | 0 | 0 |
| -60 | 0 | 0 | 1 | 2 | 6 | 12 | 16 | 19 | 22 | 22 | 21 | 18 | 15 | 11 | 5 | 1 | 1 | 0 | 0 |
| -70 | 0 | 0 | 0 | 1 | 3 | 5 | 7 | 8 | 10 | 10 | 9 | 8 | 6 | 4 | 2 | 1 | 0 | 0 | 0 |
| -80 | 0 | 0 | 0 | 0 | 0 | 0 | 0 | 0 | 0 | 0 | 0 | 0 | 0 | 0 | 0 | 0 | 0 | 0 | 0 |
| -90 | 0 | 0 | 0 | 0 | 0 | 0 | 0 | 0 | 0 | 0 | 0 | 0 | 0 | 0 | 0 | 0 | 0 | 0 | 0 |