#### FLOOD PHOTOMETRIC REPORT

CATALOG: I1322

LAMP OUTPUT:

**Acuity**Brands.

Available

MANUFACTURER: **PRO-LIGHT** TEST DATE: 2012-06-21 **DESCRIPTION:** I1322

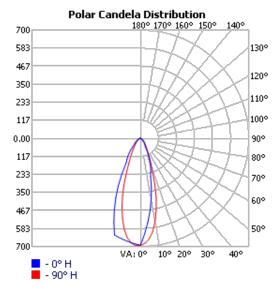
No Photo I1322-9W-3000K-38 LAMP: 1 LAMP, RATED LUMENS/LAMP: 1066.9

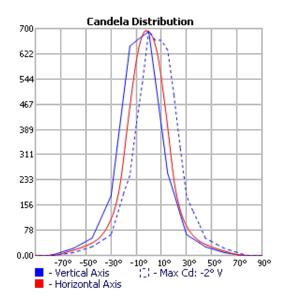
**INPUT WATTAGE:** 8.1 **LUMINOUS OPENING: POINT NEMA TYPE:** 4 X 5

693.4 AT HORIZONTAL: -2°, VERTICAL: 0° MAX CD:

**EFFICIENCY:** 35.1%

SEE REPORT NOTES \*\*





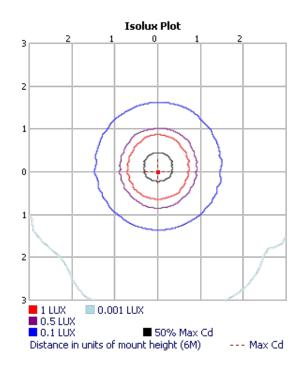
VISUAL PHOTOMETRIC TOOL 1.2.46 COPYRIGHT 2017, ACUITY BRANDS LIGHTING. THIS PHOTOMETRIC REPORT HAS BEEN GENERATED USING METHODS RECOMMENDED BY THE IESNA. CALCULATIONS ARE BASED ON PHOTOMETRIC DATA PROVIDED BY THE MANUFACTURER, AND THE ACCURACY OF THIS PHOTOMETRIC REPORT IS DEPENDENT ON THE ACCURACY OF THE DATA PROVIDED. END-USER ENVIRONMENT AND APPLICATION (INCLUDING, BUT NOT LIMITED TO, VOLTAGE VARIATION AND DIRT ACCUMULATION) CAN CAUSE ACTUAL PHOTOMETRIC PERFORMANCE TO DIFFER FROM THE PERFORMANCE CALCULATED USING THE DATA PROVIDED BY THE MANUFACTURER. THIS REPORT IS PROVIDED WITHOUT WARRANTY AS TO ACCURACY, COMPLETENESS RELIABILITY OR OTHERWISE. IN NO EVENT WILL ACUITY BRANDS LIGHTING BE RESPONSIBLE FOR ANY LOSS RESULTING FROM ANY USE OF THIS REPORT.

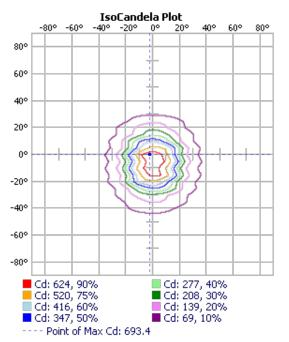


<sup>\*\*</sup>FILE DOES NOT INCLUDE SUFFICIENT VERTICAL DATA TO PROPERLY CALCULATE BUG AND LCS UPLIGHT.

<sup>\*\*</sup>FILE DOES NOT INCLUDE UPPER HEMISPHERE DATA(90-180) AND HAS CD > 0 AT 90° VERTICAL.







### **ZONAL LUMEN SUMMARY**

ZONE	LUMENS	% LAMP	% LUMINAIRE
0-30	260.3	24.4%	69.5%
0-40	310.7	29.1%	82.9%
0-60	362.1	33.9%	96.7%
60-90	12.4	1.2%	3.3%
0-90	374.6	35.1%	100%

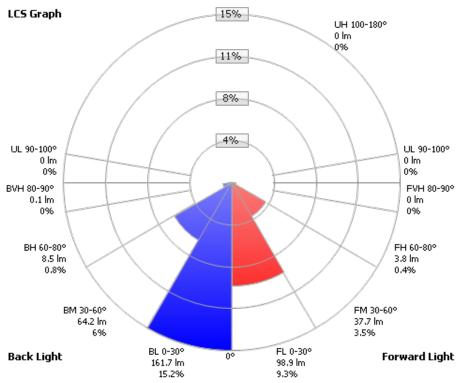
LUMEN	IS PER 2	ZONE
ZONE L	.UMENS	% TOTAL
0-10	56.7	15.1%
10-20	114.5	30.6%
20-30	89.0	23.8%
30-40	50.4	13.5%
40-50	31.5	8.4%
50-60	20.0	5.3%
60-70	9.9	2.6%
70-80	2.4	0.6%
80-90	0.1	0.0%



## FLOOD SUMMARY

EFFICIENCY LUMENS		

FIELD (10%):	27.9%	297.4	69.7	72.8
BEAM (50%):	15%	160.0	35	36.3
TOTAL:	35.1%	374.2		



Scale = Max LCS %

Trapped Light: 692lm, 64.9%

# **FLOOD PHOTOMETRIC REPORT** CATALOG: I1322



## CANDELA TABLE - TYPE B

	-90	-80	-70	-60	-50	-40	-30	-20	-10	0	10	20	30	40	50	60	70	80	90
90	0	0	0	0	0	0	0	0	0	0	0	0	0	0	0	0	0	0	0
80	0	0	0	0	0	0	0	0	0	0	0	0	0	0	0	0	0	0	0
70	0	0	0	0	1	1	2	3	3	3	3	3	2	1	1	0	0	0	0
60	0	0	0	1	1	2	4	7	8	9	9	7	5	2	1	1	0	0	0
50	0	0	1	2	7	11	15	18	21	21	20	18	14	10	6	2	1	0	0
40	0	0	1	5	12	19	26	33	38	40	37	31	24	18	11	4	1	0	0
30	0	0	2	9	18	28	38	50	61	65	58	46	35	25	17	8	1	0	0
20	0	1	3	13	23	37	60	101	162	192	146	87	51	33	21	10	2	0	0
10	0	1	4	15	27	45	85	184	341	401	309	150	70	39	24	13	2	0	0
0	0	1	4	16	30	52	112	300	598	691	547	234	91	45	27	14	2	0	0
-10	0	1	4	16	30	51	109	286	571	662	505	212	87	44	26	13	2	0	0
-20	0	1	4	15	28	47	92	221	426	493	371	165	76	41	24	12	2	0	0
-30	0	1	3	13	24	38	60	105	162	184	145	93	56	35	21	11	2	0	0
-40	0	0	2	10	19	29	42	63	88	97	82	59	40	26	16	7	1	0	0
-50	0	0	1	6	13	21	27	35	41	43	40	34	26	18	11	4	1	0	0
-60	0	0	1	2	6	12	16	19	22	22	21	18	15	11	5	1	1	0	0
-70	0	0	0	1	3	5	7	8	10	10	9	8	6	4	2	1	0	0	0
-80	0	0	0	0	0	0	0	0	0	0	0	0	0	0	0	0	0	0	0
-90	0	0	0	0	0	0	0	0	0	0	0	0	0	0	0	0	0	0	0